Enforcement Report to the Commission for August 2014 FY14 Year-to-Date Totals

Figure 1: Number of NOVs

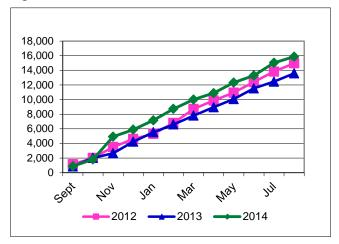


Figure 3: Assessed Penalties

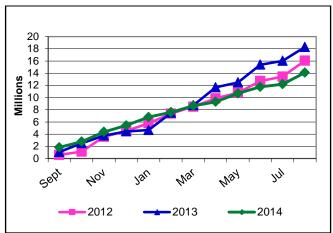


Figure 5: Number of Backlogged Orders

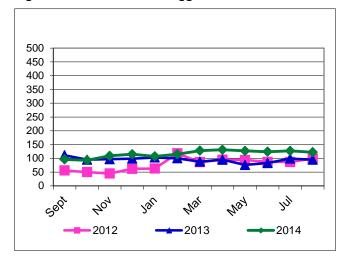


Figure 2: Number of Effective Orders

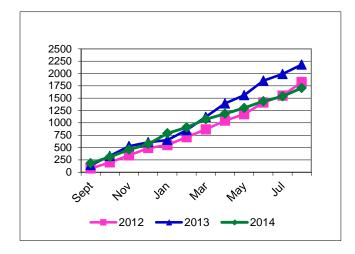


Figure 4: Supplemental Environmental Projects

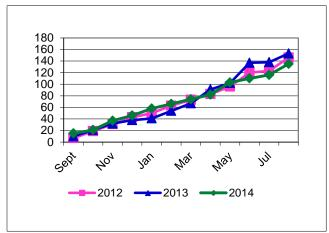


Figure 6: Summary

For fiscal year 2014 through August, TCEQ has:

- ·Issued 15,865 Notices of Violation
- ·Issued 1,708 Administrative Orders (see http://www2.tceq.texas.gov/epic/eenf/);
- ·Assessed \$14,091,165 in administrative penalties; and
- ·Approved 135 Supplemental Environmental Projects.

Judgments have been received on 23 cases referred by TCEQ to the Attorney General and the AG has 281 TCEQ cases pending. AG actions typically take from 6 months to 5 years from referral to judgment. For a complete list of court orders from TCEQ referrals, go

http://www.tceq.state.tx.us/assets/public/compliance/enforcement/penenfac/CourtOrdersIssued.pdf

Enforcement Report to the Commission for August 2014 FY14 Year-to-Date Totals

Programs Summary:

	Notices of	Effective	
PROGRAMS	Violation	Orders	Assessed Penalties
AGRICULTURE	80	3	\$12,866
AIR	1,268	231	\$5,184,041
DAM SAFETY	0	0	\$0
DRY CLEANERS	0	1	\$4,550
INDUSTRIAL & HAZARDOUS			
WASTE ¹	172	10	\$603,067
MUNICIPAL SOLID WASTE	277	37	\$333,402
OCCUPATIONAL CERTIFICATION	19	19	\$16,921
PETROLEUM STORAGE TANKS	808	682	\$4,339,350
PUBLIC WATER SUPPLY ²	11,189	391	\$527,148
WATER RIGHTS			
YTD Complaints = 136	117	24	\$27,370
WATER QUALITY ³	1,666	260	\$2,235,545
MULTI-MEDIA	269	50	\$806,905
YTD TOTALS	15,865	1,708	\$14,091,165
FY13 Total for Year	13,581	2,182	\$18,284,805
FY12 Total for Year	14,952	1,826	\$16,061,369

Year-to-Date Summary:

YTD Penalty Summary		
Total Deferred Penalties	\$1,888,130	
Total Penalties to SEP	\$2,352,315	
Total Payable Penalties	\$9,850,720	
YTD Case Status Summary		
Attorney General (AG) Judgments	23	
Pending AG Cases	281	
Pending TCEQ Cases	1,417	
Backlogged Cases	122	
Resolved Cases	212	
Orders Being Tracked	1,787	

¹ Includes radioactive waste and underground injection control cases
2 Includes Notices of Violation based on self-reported data

³ Includes Notices of Violation based on self-reported data