Enforcement Report to the Commission for July 2014 FY14 Year-to-Date Totals

Figure 1: Number of NOVs

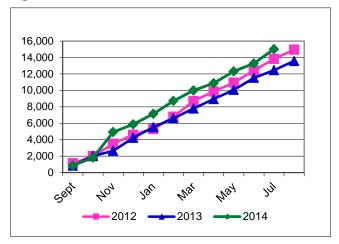


Figure 3: Assessed Penalties

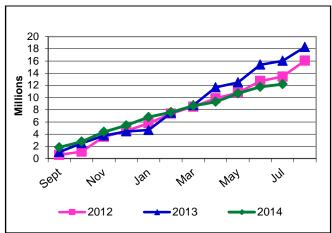


Figure 5: Number of Backlogged Orders

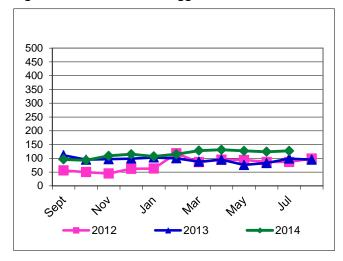


Figure 2: Number of Effective Orders

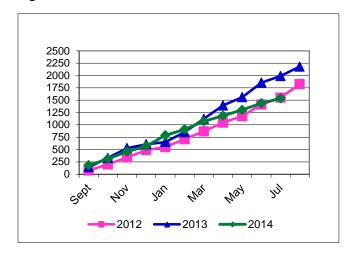


Figure 4: Supplemental Environmental Projects

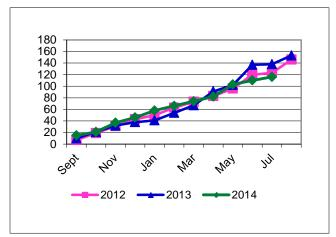


Figure 6: Summary

For fiscal year 2014 through July, TCEQ has:

- ·Issued 15,018 Notices of Violation
- ·Issued 1,538 Administrative Orders (see http://www2.tceq.texas.gov/epic/eenf/);
- ·Assessed \$12,195,220 in administrative penalties; and
- ·Approved 116 Supplemental Environmental Projects.

Judgments have been received on 22 cases referred by TCEQ to the Attorney General and the AG has 286 TCEQ cases pending. AG actions typically take from 6 months to 5 years from referral to judgment. For a complete list of court orders from TCEQ referrals, go

http://www.tceq.state.tx.us/assets/public/compliance/enforcement/penenfac/CourtOrdersIssued.pdf

Enforcement Report to the Commission for July 2014 FY14 Year-to-Date Totals

Programs Summary:

PROGRAMS	Notices of Violation	Effective Orders	Assessed Penalties
AGRICULTURE			
	69	3	\$12,866
AIR	1,080	200	\$4,065,609
DAM SAFETY	0	0	\$0
DRY CLEANERS	0	1	\$4,550
INDUSTRIAL & HAZARDOUS			
WASTE ¹	152	8	\$577,980
MUNICIPAL SOLID WASTE	262	29	\$203,251
OCCUPATIONAL CERTIFICATION	14	17	\$15,571
PETROLEUM STORAGE TANKS	768	644	\$4,093,741
PUBLIC WATER SUPPLY ²	10,985	337	\$453,249
WATER RIGHTS			
YTD Complaints = 131	92	22	\$26,870
WATER QUALITY ³	1,352	233	\$1,993,490
MULTI-MEDIA	244	44	\$748,043
YTD TOTALS	15,018	1,538	\$12,195,220
FY13 Total for Year	13,581	2,182	\$18,284,805
FY12 Total for Year	14,952	1,826	\$16,061,369

Year-to-Date Summary:

YTD Penalty Summary		
Total Deferred Penalties	\$1,617,526	
Total Penalties to SEP	\$1,916,509	
Total Payable Penalties	\$8,661,185	
YTD Case Status Summary		
Attorney General (AG) Judgments	22	
Pending AG Cases	286	
Pending TCEQ Cases	1,370	
Backlogged Cases	127	
Resolved Cases	187	
Orders Being Tracked	1,762	

Includes radioactive waste and underground injection control cases
Includes Notices of Violation based on self-reported data

³ Includes Notices of Violation based on self-reported data