## Enforcement Report to the Commission for June 2014 FY14 Year-to-Date Totals

### Figure 1: Number of NOVs

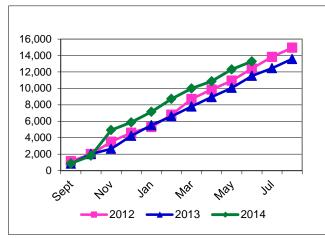


Figure 3: Assessed Penalties

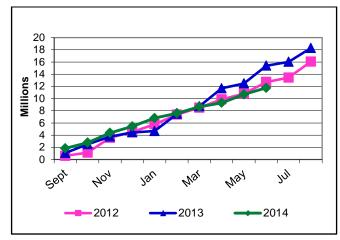


Figure 5: Number of Backlogged Orders

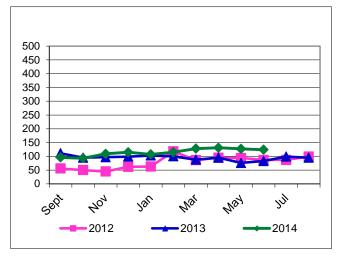


Figure 2: Number of Effective Orders

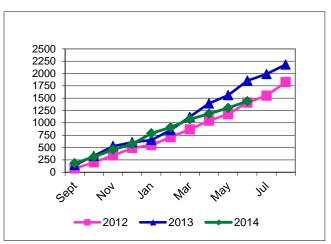
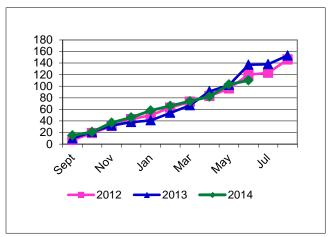


Figure 4: Supplemental Environmental Projects



#### Figure 6: Summary

For fiscal year 2014 through June, TCEQ has:

Issued 13,282 Notices of Violation

·Issued 1,439 Administrative Orders (see http://www2.tceq.texas.gov/epic/eenf/);

 Assessed \$11,758,559 in administrative penalties; and

Approved 110 Supplemental Environmental Projects.

Judgments have been received on 20 cases referred by TCEQ to the Attorney General and the AG has 283 TCEQ cases pending. AG actions typically take from 6 months to 5 years from referral to judgment. For a complete list of court orders from TCEQ referrals, go to:

http://www.tceq.state.tx.us/assets/public/complian ce/enforcement/penenfac/CourtOrdersIssued.pdf

# **Enforcement Report to the Commission for June 2014** FY14 Year-to-Date Totals

# **Programs Summary:**

PROGRAMS	Notices of Violation	Effective Orders	Assessed Penalties
AGRICULTURE	59	3	\$12,866
AIR	977	189	\$3,901,224
DAM SAFETY	0	0	\$0
DRY CLEANERS	0	1	\$4,550
INDUSTRIAL & HAZARDOUS WASTE <sup>1</sup>	136	8	\$577,980
MUNICIPAL SOLID WASTE	225	28	\$201,939
OCCUPATIONAL CERTIFICATION	13	14	\$15,046
PETROLEUM STORAGE TANKS	682	627	\$4,002,604
PUBLIC WATER SUPPLY <sup>2</sup>	9,703	293	\$375,401
WATER RIGHTS YTD Complaints = 117	90	20	\$26,170
WATER QUALITY <sup>3</sup>	1,181	216	\$1,922,609
MULTI-MEDIA	216	40	\$718,170
YTD TOTALS	13,282	1,439	\$11,758,559
FY13 Total for Year	13,581	2,182	\$18,284,805
FY12 Total for Year	14,952	1,826	\$16,061,369

# Year-to-Date Summary:

YTD Penalty Summary		
Total Deferred Penalties	\$1,543,775	
Total Penalties to SEP	\$1,862,250	
Total Payable Penalties	\$8,352,534	
YTD Case Status Summary		
Attorney General (AG) Judgments	20	
Pending AG Cases	283	
Pending TCEQ Cases	1,347	
Backlogged Cases	124	
Resolved Cases	173	
Orders Being Tracked	1,747	

Includes radioactive waste and underground injection control cases
Includes Notices of Violation based on self-reported data
Includes Notices of Violation based on self-reported data