Enforcement Report to the Commission for June 2015 FY15 Year-to-Date Totals

Figure 1: Number of NOVs

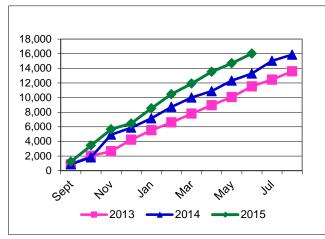


Figure 3: Assessed Penalties

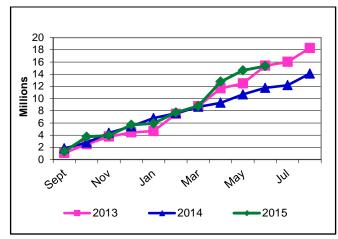


Figure 5: Number of Backlogged Orders

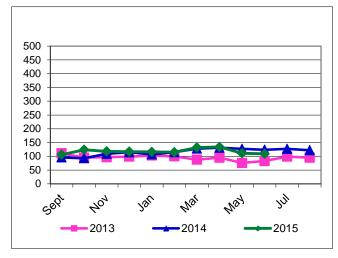


Figure 2: Number of Effective Orders

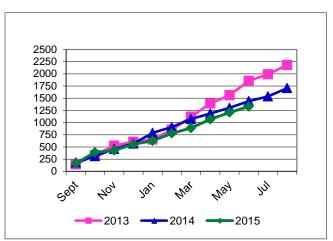


Figure 4: Supplemental Environmental Projects

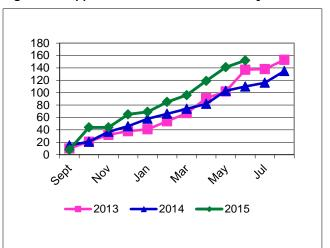


Figure 6: Summary

For fiscal year 2015 through June, TCEQ has:

Issued 16,024 Notices of Violation

·Issued 1,329 Administrative Orders (see http://www2.tceq.texas.gov/epic/eenf/);

•Assessed \$15,327,518 in administrative penalties; and

•Approved 152 Supplemental Environmental Projects.

Judgments have been received on 32 cases referred by TCEQ to the Attorney General and the AG has 278 TCEQ cases pending. AG actions typically take from 6 months to 5 years from referral to judgment. For a complete list of court orders from TCEQ referrals, go to:

http://www.tceq.state.tx.us/assets/public/complian ce/enforcement/penenfac/CourtOrdersIssued.pdf

Enforcement Report to the Commission for June 2015 FY15 Year-to-Date Totals

Programs Summary:

PROGRAMS	Notices of Violation	Effective Orders	Assessed Penalties
AGRICULTURE	35	2	\$6,187
AIR	892	216	\$5,591,919
DAM SAFETY	0	0	\$0
DRY CLEANERS	0	2	\$10,500
INDUSTRIAL & HAZARDOUS WASTE ¹	159	19	\$3,112,778
MUNICIPAL SOLID WASTE	190	62	\$610,402
OCCUPATIONAL CERTIFICATION	56	19	\$12,254
PETROLEUM STORAGE TANKS	509	335	\$2,382,749
PUBLIC WATER SUPPLY ²	12,653	337	\$534,909
WATER RIGHTS YTD Complaints = 112	203	29	\$24,133
WATER QUALITY ³	1,120	242	\$2,409,092
MULTI-MEDIA	207	66	\$632,595
YTD TOTALS	16,024	1,329	\$15,327,518
FY14 Total for Year	15,865	1,708	\$14,091,165
FY13 Total for Year	13,581	2,182	\$18,284,805

Year-to-Date Summary:

YTD Penalty Summary		
Total Deferred Penalties	\$2,025,081	
Total Penalties to SEP	\$2,744,218	
Total Payable Penalties	\$10,558,219	
YTD Case Status Summary		
Attorney General (AG) Judgments	32	
Pending AG Cases	278	
Pending TCEQ Cases	1,344	
Backlogged Cases	109	
Resolved Cases	184	
Orders Being Tracked	1,919	

Includes radioactive waste and underground injection control cases
Includes Notices of Violation based on self-reported data
Includes Notices of Violation based on self-reported data