### Enforcement Report to the Commission for November 2014 FY15 Year-to-Date Totals

### Figure 1: Number of NOVs

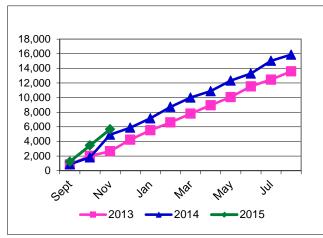


Figure 3: Assessed Penalties

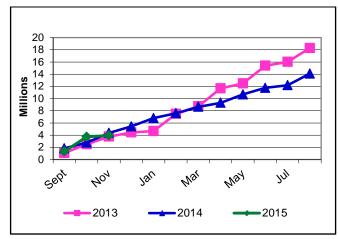


Figure 5: Number of Backlogged Orders

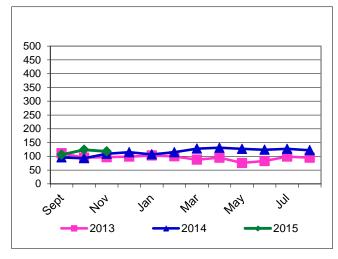


Figure 2: Number of Effective Orders

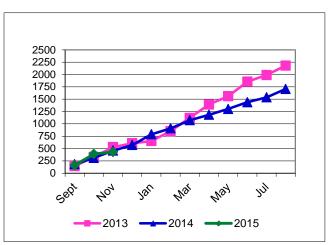
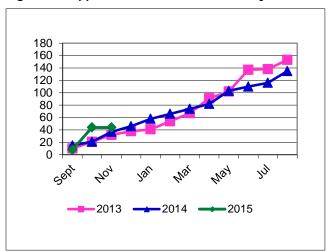


Figure 4: Supplemental Environmental Projects



#### Figure 6: Summary

For fiscal year 2015 through November, TCEQ has:

·Issued 5,664 Notices of Violation

·Issued 429 Administrative Orders (see http://www2.tceq.texas.gov/epic/eenf/);

•Assessed \$3,955,922 in administrative penalties; and

•Approved 44 Supplemental Environmental Projects.

Judgments have been received on 12 cases referred by TCEQ to the Attorney General and the AG has 295 TCEQ cases pending. AG actions typically take from 6 months to 5 years from referral to judgment. For a complete list of court orders from TCEQ referrals, go to:

http://www.tceq.state.tx.us/assets/public/complian ce/enforcement/penenfac/CourtOrders1ssued.pdf

# Enforcement Report to the Commission for November 2014 **FY15 Year-to-Date Totals**

# **Programs Summary:**

PROGRAMS	Notices of Violation	Effective Orders	Assessed Penalties
AGRICULTURE	12	1	\$4,500
AIR	249	70	\$1,712,169
DAM SAFETY	0	0	\$0
DRY CLEANERS	0	1	\$5,500
INDUSTRIAL & HAZARDOUS WASTE <sup>1</sup>	33	4	\$24,695
MUNICIPAL SOLID WASTE	62	23	\$292,524
OCCUPATIONAL CERTIFICATION	13	5	\$7,767
PETROLEUM STORAGE TANKS	127	117	\$949,626
PUBLIC WATER SUPPLY <sup>2</sup>	4,727	107	\$187,436
WATER RIGHTS YTD Complaints = 39	76	14	\$9,313
WATER QUALITY <sup>3</sup>	319	71	\$633,765
MULTI-MEDIA	46	16	\$128,627
YTD TOTALS	5,664	429	\$3,955,922
FY14 Total for Year	15,865	1,708	\$14,091,165
FY13 Total for Year	13,581	2,182	\$18,284,805

## Year-to-Date Summary:

YTD Penalty Summary		
Total Deferred Penalties	\$548,518	
Total Penalties to SEP	\$818,878	
Total Payable Penalties	\$2,588,526	
YTD Case Status Summary		
Attorney General (AG) Judgments	12	
Pending AG Cases	295	
Pending TCEQ Cases	1,323	
Backlogged Cases	118	
Resolved Cases	50	
Orders Being Tracked	1,894	

Includes radioactive waste and underground injection control cases
Includes Notices of Violation based on self-reported data

<sup>&</sup>lt;sup>3</sup> Includes Notices of Violation based on self-reported data