Enforcement Report to the Commission for January 2016 FY16 Year-to-Date Totals

Figure 1: Number of NOVs

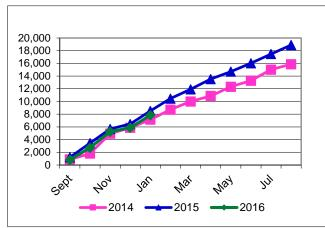


Figure 3: Assessed Penalties

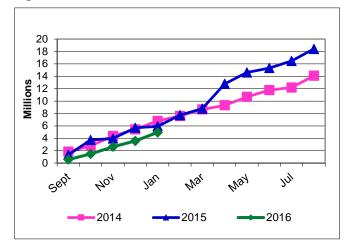


Figure 5: Number of Backlogged Orders

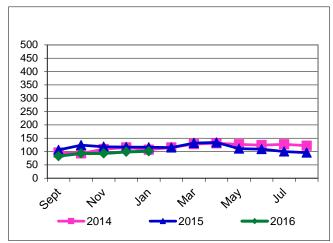


Figure 2: Number of Effective Orders

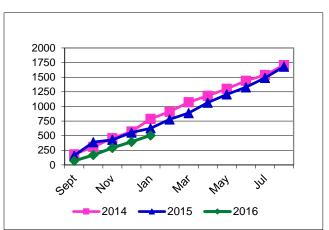


Figure 4: Supplemental Environmental Projects

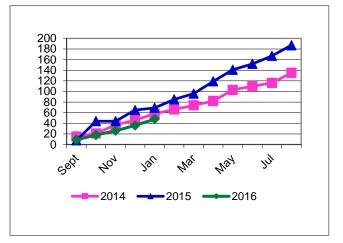


Figure 6: Summary

For fiscal year 2016 through January, TCEQ has:
 Issued 7,830 Notices of Violation
<pre>•Issued 504 Administrative Orders (see <u>http://www2.tceq.texas.gov/epic/eenf/</u>);</pre>
 Assessed \$4,946,129 in administrative penalties; and
·Approved 48 Supplemental Environmental Projects.
Judgments have been received on 13 cases referred by TCEQ to the Attorney General and the AG has 274 TCEQ cases pending. AG actions typically take from 6 months to 5 years from referral to judgment. For a

complete list of court orders from TCEQ referrals, go to: <u>http://www.tceq.state.tx.us/assets/public/complian</u> <u>ce/enforcement/penenfac/CourtOrdersIssued.pdf</u>

Enforcement Report to the Commission for January 2016 FY16 Year-to-Date Totals

Programs Summary:

PROGRAMS	Notices of Violation	Effective Orders	Assessed Penalties
AGRICULTURE	15	0	\$O
AIR	393	63	\$1,838,676
DAM SAFETY	0	0	\$0
DRY CLEANERS	0	0	\$0
INDUSTRIAL & HAZARDOUS WASTE ¹	76	12	\$201,750
MUNICIPAL SOLID WASTE	100	22	\$234,442
OCCUPATIONAL CERTIFICATION	34	16	\$16,260
PETROLEUM STORAGE TANKS	333	138	\$1,078,866
PUBLIC WATER SUPPLY ²	6,249	101	\$126,859
WATER RIGHTS YTD Complaints = 69	60	4	\$4,294
WATER QUALITY ³	486	113	\$900,480
MULTI-MEDIA	84	35	\$544,502
YTD TOTALS	7,830	504	\$4,946,129
FY15 Total for Year	18,893	1,681	\$18,405,038
FY14 Total for Year	15,865	1,708	\$14,091,165

Year-to-Date Summary:

YTD Penalty Summary		
Total Deferred Penalties	\$795,799	
Total Penalties to SEP	\$875,220	
Total Payable Penalties	\$3,275,110	
YTD Case Status Summary		
Attorney General (AG) Judgments	13	
Pending AG Cases	274	
Pending TCEQ Cases	1,271	
Backlogged Cases	101	
Resolved Cases	54	
Orders Being Tracked	2,063	

¹ Includes radioactive waste and underground injection control cases

² Includes Notices of Violation based on self-reported data

³ Includes Notices of Violation based on self-reported data