Enforcement Report to the Commission for March 2012 FY12 Year-To-Date Totals

Figure 1: Number of NOVs

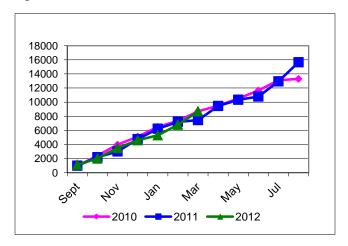


Figure 3: Assessed Penalties

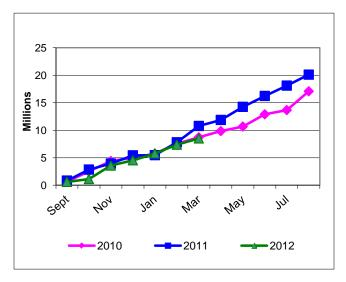


Figure 5: Number of Backlogged Orders

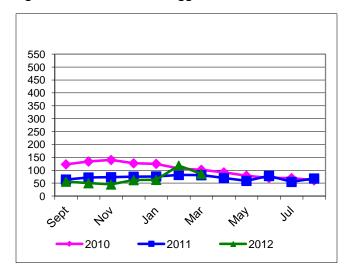


Figure 2: Number of Effective Orders

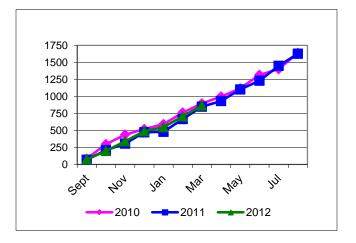


Figure 4: Supplemental Environmental Projects

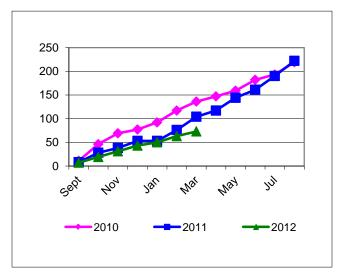


Figure 6: Summary

For fiscal year 2012 through March, TCEQ has:

- ·Issued 8,734 Notices of Violation
- ·Issued 867 Administrative Orders (see http://www5.tceq.state.tx.us/eenf/);
- ·Assessed \$8,509,063 in administrative penalties; and
- ·Approved 73 Supplemental Environmental Projects.

Judgments have been received on 20 cases referred by TCEQ to the Attorney General and the AG has 264 TCEQ cases pending. AG actions typically take from 6 months to 5 years from referral to judgment. For a complete list of court orders from TCEQ referrals, go to:

http://www.tceq.state.tx.us/assets/public/compliance/enforcement/penenfac/CourtOrdersIssued.pdf

Enforcement Report to the Commission for March 2012 FY12 Year-To-Date Totals

Programs Summary:

PROGRAMS	Notices of Violation	Effective Orders	Assessed Penalties
AGRICULTURE	52	8	\$24,465
AIR	710	118	\$3,440,296
DAM SAFETY	0	0	\$0
DRY CLEANERS	0	1	\$7,586
INDUSTRIAL & HAZARDOUS WASTE ¹	90	14	\$263,054
MUNICIPAL SOLID WASTE	181	33	\$387,168
OCCUPATIONAL CERTIFICATION	48	14	\$9,677
PETROLEUM STORAGE TANKS	362	323	\$1,888,298
PUBLIC WATER SUPPLY ²	6,256	98	\$313,287
WATER QUALITY ³	917	187	\$1,746,245
WATER RIGHTS	9	9	\$4,725
MULTI-MEDIA	109	62	\$424,262
YTD TOTALS	8,734	867	\$8,509,063
FY11 Total for Year	15,651	1,628	\$20,108,493
FY10 Total for Year	13,294	1,640	\$17,081,898

Year-To-Date Summary:

YTD Penalty Summary		
Total Deferred Penalties	\$980,955	
Total Penalties to SEP	\$1,369,973	
Total Payable Penalties	\$8,509,063	
YTD Case Status Summary		
Attorney General (AG) Judgments	20	
Pending AG Cases	264	
Pending TCEQ Cases	1,813	
Backlogged Cases	86	
Resolved Cases	199	
Orders Being Tracked	1,575	

- 1 Includes radioactive waste and underground injection control cases
- 2 Includes Notices of Violation based on self reported data
- 3 Includes Notices of Violation based on self reported data