

SFR-99/20 March 2021

# Program Report on Texas Recycles Computers and Texas Recycles Televisions

External Relations Division

printed on recycled paper

TEXAS COMMISSION ON ENVIRONMENTAL QUALITY



Jon Niermann, Chairman Emily Lindley, Commissioner Bobby Janecka, Commissioner

Toby Baker, Executive Director

This report is published as required under the Health and Safety Code, Section 361.961 and 361.987.

We authorize you to use or reproduce any original material contained in this publication—that is, any material we did not obtain from other sources. Please acknowledge TCEQ as your source.

Copies of this publication are available for public use through the Texas State Library, other state depository libraries, and the TCEQ Library, in compliance with state depository law. For more information on TCEQ publications visit our website at:

tceq.texas.gov/publications

Published and distributed by the Texas Commission on Environmental Quality P.O. Box 13087 Austin TX 78711-3087

TCEQ is an equal opportunity employer. The agency does not allow discrimination on the basis of race, color, religion, national origin, sex, disability, age, sexual orientation, or veteran status. In compliance with the Americans with Disabilities Act, this document may be requested in alternate formats by contacting TCEQ at 512-239-0010 or 1-800-RELAY-TX (TDD), or by writing P.O. Box 13087, Austin, TX 78711-3087.

How is our customer service? tceq.texas.gov/customersurvey

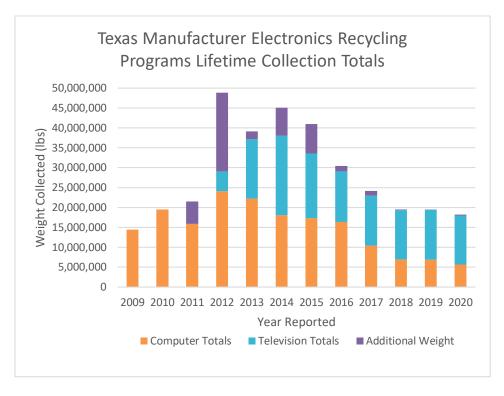
### Contents

| Results from Manufacturers' Annual Reports                                      | 2 |
|---|---|
| Texas Recycles Computers Program  | 2 |
| Texas Recycles TVs Program  | 4 |
| Registered TV Recyclers   | 5 |
| Appendix 1- 2020 Computer Manufacturers' Reported Amounts                       | 6 |
| Appendix 2- 2020 TV Manufacturers' Reported Amounts and 2020 Market Share       | 9 |
| 2020 TV Manufacturers Participating under the Texas Recycles Computers Program1 | 0 |

# **Results from Manufacturers' Annual Reports**

The Texas Recycles Computers and Texas Recycles TVs programs have been required to submit reports since 2009 and 2013 respectively. Together, these programs have resulted in 296,517,206 pounds of computers and televisions being collected, with 283,802,576 pounds of this being recycled and 68,279,750 pounds being reused. Computer manufacturers also collected an additional 44,629,225 pounds of electronics-related equipment over the lifetime of the program, bringing the total weight of electronics collected to 341,146,432 pounds. For the 2020 calendar year, the programs collected a total of 18,182,976 pounds, comprising 5,653,234 pounds of computers, 187,284 pounds of additional electronic equipment, and 12,342,458 pounds of televisions. See *Chart 1* below for the weights collected since the creation of both programs.

#### Chart 1. Texas Manufacturer Electronics Recycling Programs Lifetime Totals



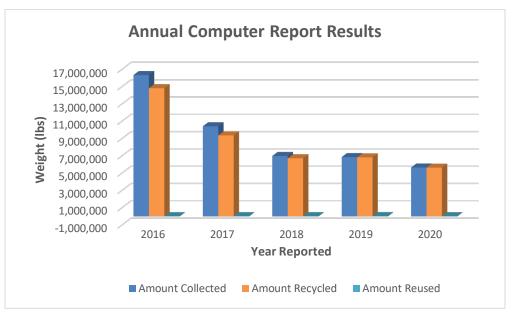
#### **Texas Recycles Computers Program**

In 2020, the total combined weight of computer equipment collected was 5,653,234 pounds. The total amount recycled was 5,636,226 pounds and the total amount reused was 16,770 pounds. Comparatively, the total weight of computer equipment collected in 2019 was 6,857,990 pounds. Of that collected weight, 6,722,584 pounds were recycled, and 28,080 pounds were reused.

TCEQ allows computer manufacturers to report other electronics collected, in addition to the computer equipment covered under the program. Many computer manufacturers also voluntarily collect other electronics for recycling.

For 2020, manufacturers reported collecting 187,284 pounds of additional noncovered electronics. This number was higher than the 2019 voluntary collection amount of 21,528 pounds. Some of the manufacturers who typically reported voluntary collection weight indicated that they chose not to report additional voluntary collection weight this year, since the electronics were not computer related. The voluntarily reported numbers that include televisions reported under the Texas Recycles TVs program were excluded.

Historical data for the past five years of reporting is reflected in *Chart 2* below.



**Chart 2. Annual Computer Report Results** 

Texans have many opportunities to recycle their computer equipment and other electronics outside of the Texas Recycles Computers program. Collection events coordinated by municipalities, local nonprofit groups, private recyclers, and community-oriented businesses are additional ways Texans can recycle their computers. Since some of the recyclers do not report to TCEQ, the agency's reported number does not fully represent all recycling activity in Texas.

As in previous years, some reports this year listed zero pounds of computer equipment collected, reused, or recycled. A common reason to report collecting no computer equipment is that the manufacturer is a small business with a clientele limited to surrounding homeowners who do not often buy new equipment. Additionally, in situations where manufacturers' customers are primarily businesses, and personal equipment is rarely sold, little or no personal or home business computer equipment was returned for recycling or reuse.

With the rapid advancement of technology, electronics continue to become lighter and more compact. Manufacturers have reported lower total weight of materials collected year over year. A report published in July 2011 on behalf of the Consumer Electronics Association detailed this manufacturing trend between 2004 and 2010 from cathode ray tubes to lighter flat panel technology for televisions and computer monitors.<sup>1</sup> Additionally, the reuse market for computer equipment is healthy and less costly than hard to recycle devices such as televisions. Lastly, we received notice from manufacturers that collections were temporarily stopped because of the global COVID-19 pandemic. Overall, this may have affected amounts collected in 2020.

Appendix 1 lists amounts reported by each manufacturer for the 2020 calendar year. A total of four manufacturers failed to report and were removed from the program.

#### **Texas Recycles TVs Program**

The weight of television equipment reported as having been collected in 2020 by participating manufacturers was 12,342,458 pounds. Of that collected weight, 12,342,458 pounds were recycled and zero pounds were reused.

This year, all manufacturers participated in the Market Share option of the television recycling program, in which they are required to collect their assigned market share of television equipment. Of the 20 manufacturers that participated in the program, 19 reported their 2020 collection data and submitted registrations for 2021. One manufacturer is being removed from the program for failure to meet their 2020 Market Share assignment.

TCEQ calculated the recycling rate for the 20 reporting manufacturers to be 11.68%. Based on this recycling rate, manufacturers were provided their 2021 market share prior to Dec. 1, 2020. Manufacturers are required to collect at least their market share in 2021, as indicated in *Appendix 2*.

As a mechanism to comply with the rules, manufacturers have the option of participating in a Recycling Leadership Program (RLP). Participants in an RLP do not have a market share to collect but must recycle equipment from a minimum of 200 collections sites, events, or programs available to the public. From 2017-2020, no manufacturers chose to participate in an RLP. However, as market share

<sup>&</sup>lt;sup>1</sup> Available at <u>Pike Research: Materials Footprint Reduction of Televisions and Computer Monitors</u>.

requirements continue to grow in the future, TCEQ believes the Recycling Leadership Program will prove to be a valuable alternative for compliance under the rule and statute.

*Chart 3* shows the weight of television equipment reported as being collected by manufacturers.

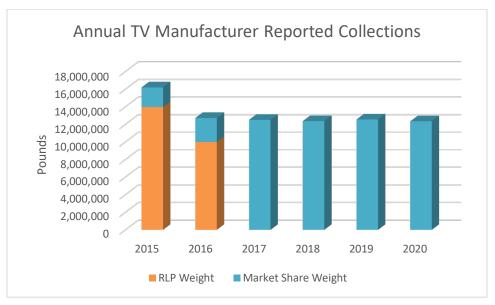


Chart 3. Annual TV Manufacturer Reported Collections

*Appendix 2* lists data reported by each manufacturer. The numbers reflect amounts sold and collected in calendar year 2020. Additionally, the individual market shares are provided. This data was submitted by manufacturers through February 2021. At the time of this report, 19 manufacturers representing 35 brands have submitted complete 2020 reports and submitted registration for their 2021 programs. Two additional manufacturers representing four brands satisfied their program requirements by participating in the Texas Recycles Computers program.

# **Registered TV Recyclers**

Beginning Jan. 31, 2014, television recyclers were required to report the total weight or volume of TVs received, recycled, and disposed of in the preceding calendar year (CY). In CY 2020, Texas TV recyclers received approximately 12.3 million pounds, recycled 12.3 million pounds, and disposed of zero pounds of television equipment.

| Manufacturer<br>Name               | Brand Name(s)                               | Weight<br>Collected<br>(lbs) | Weight<br>Recycled (lbs) | Weight<br>Reused<br>(Ibs) |
|------------------------------------|---|------------------------------|--------------------------|---------------------------|
| @Xi Computer Corp                  | <pre>@Xi Computer Xi Computer</pre>         | 0                            | 0                        | 0                         |
| Acer America<br>Corporation        | Acer View Aspire<br>eMachines<br>Gateway    | 500,458.0                    | 500,458.0                | 0.0                       |
| Advanced PC Products<br>Inc        | Advanced PC<br>Advanced PC<br>Quasar        | 50.0                         | 50.0                     | 0.0                       |
| Altex Electronics Ltd              | Altex Electronics                           | 59,199.0                     | 59,199.0                 | 0.0                       |
| Amazon Fulfillment<br>Services Inc | Kindle Fire                                 | 60,071.0                     | 53,412.0                 | 6,659.0                   |
| Apple Inc                          | Apple Next                                  | 27,725.95                    | 27,725.95                | 0.0                       |
| ASUS Computer<br>International     | ASUS  | 146.0                        | 146.0                    | 0.0                       |
| Avinext                            | Avinext MicroAge<br>SuperMicro              | 2,397.0                      | 2,397.0                  | 0.0                       |
| Azpen Innovation Inc               | Azpen                                       | 34.0                         | 0.0                      | 34.0                      |
| Barnes & Noble                     | Barnes & Noble<br>NOOK by Barnes &<br>Noble | 1.0                          | 1.0                      | 0.0                       |
| Bass Computers                     | Bass Computers,<br>Inc.                     | 0.0                          | 0.0                      | 0.0                       |
| BenQ American Corp                 | BenQ  | 0.0                          | 0.0                      | 0.0                       |
| CHUWI                              | CHUWI                                       | 0.0                          | 0.0                      | 0.0                       |
| Computer Shak Inc                  | Computer Shak,<br>Inc.                      | 3.0                          | 2.0                      | 1.0                       |
| Curtis International<br>Ltd        | Klu Proscan                                 | 0.0                          | 0.0                      | 0.0                       |
| Cyberpower Inc                     | Cyberpower                                  | 0.0                          | 0.0                      | 0.0                       |
| Dell Inc                           | Alienware Dell<br>Wyse                      | 1,622,301.0                  | 1,622,301.0              | 0.0                       |
| DPI Inc                            | Zeki  | 1,000.0                      | 1,000.0                  | 0.0                       |
| Dynabook Americas<br>Inc           | Portege<br>TECRA<br>Toshiba                 | 0.0                          | 0.0                      | 0.0                       |
| ECP Computers &<br>More            | ECP Computers                               | 0.0                          | 0.0                      | 0.0                       |
| Element TV Company<br>LP           | Element                                     | 0.0                          | 0.0                      | 0.0                       |
| Elo Touch Solutions<br>Inc         | Elo   | 0.0                          | 0.0                      | 0.0                       |
| Envision Peripherals<br>Inc        | AOC<br>Envision                             | 0.0                          | 0.0                      | 0.0                       |

# Appendix 1- 2020 Computer Manufacturers' Reported Amounts

| Equus Computer<br>Systems Inc           | Mirus Nobilis<br>Nobleview  |             |             |     |
|---|---|-------------|-------------|-----|
|   | VitaMobility  | 0.0         | 0.0         | 0.0 |
| Facebook<br>Technologies LLC            | Portal  | 0.0         | 0.0         | 0.0 |
| Fujitsu Computer<br>Systems Corporation | Fujitsu<br>Fujitsu-Siemens  | 0.0         | 0.0         | 0.0 |
| Gammatech<br>Computer Corporation       | Durabook<br>Slimnote  | 0.0         | 0.0         | 0.0 |
| Google Inc                              | Chromebook Pixel<br>Google<br>Chromebook<br>Pixel C Tablet<br>Project Tango<br>Tablet               | 67.0        | 67.0        | 0.0 |
| Hewlett Packard<br>Company              | Apollo Computer<br>Compaq<br>Digital Equipment<br>Corporation (DEC)<br>Hewlett-Packard<br>VooDoo PC | 2,999,981.0 | 2,999,981.0 | 0.0 |
| HUAWEI DEVICE USA                       | Huawei  | 2,555,501.0 | 2,555,501.0 | 0.0 |
| INC                                     |   | 0.0         | 0.0         | 0.0 |
| iBoss Inc (Phantom<br>Technologies)     | iBoss   | 0.0         | 0.0         | 0.0 |
| iBuyPower                               | iBuyPower   | 0.0         | 0.0         | 0.0 |
| Ingram Micro (V7)                       | V7  | 0.0         | 0.0         | 0.0 |
| Intel                                   | Intel Compute<br>Stick<br>Intel NUC   | 0.0         | 0.0         | 0.0 |
| International Business<br>Machines      | IBM   | 0.0         | 0.0         | 0.0 |
| Kidz Delight Ltd                        | Kurio   | 800.0       | 800.0       | 0.0 |
| Komputer +<br>Peripherals Inc           | Komputer+   | 1,500.0     | 1,500.0     | 0.0 |
| Lenovo (United<br>States) Inc           | Lenovo Medion   | 236.0       | 236.0       | 0.0 |
| LG Electronics USA<br>Inc               | Goldstar LG<br>Zenith   | 195,800.0   | 195,800.0   | 0.0 |
| LINSAY                                  | LINSAY  | 12.0        | 0.0         | 3.0 |
| Maverick Computer<br>Services           | Maverick<br>Computer  |             |             |     |
| Microcoft Courseties                    | Services  | 0.0         | 0.0         | 0.0 |
| Microsoft Corporation                   | Microsoft Nokia   | 16.0        | 16.0        | 0.0 |
| Motorola Mobility LLC                   | Motorola  | 0.0         | 0.0         | 0.0 |
| MSI Computer Corp                       | MSI   | 0.0         | 0.0         | 0.0 |

| NEC Display Solutions of America Inc   | NEC<br>NEC AccuSync                                |           |           |         |
|--|--|-----------|-----------|---------|
|  | NEC MultiSync                                      | 0.0       | 0.0       | 0.0     |
| NVIDIA Corp                            | Shield Portable<br>Shield Tablet                   | 0.0       | 0.0       | 0.0     |
| OnePlus                                | OnePlus  | 0.0       | 0.0       | 0.0     |
| Oracle                                 | Sun  | 175,627.0 | 165,616.0 | 8,781.0 |
| Panasonic Corp of<br>North America     | Panasonic  | 105.0     | 105.0     | 0.0     |
| PC & Cable                             | PC & Cable   | 900.0     | 900.0     | 0.0     |
| Planar Systems Inc                     | Planar   | 0.0       | 0.0       | 0.0     |
| Razer                                  | Razer  | 0.0       | 0.0       | 0.0     |
| Samsung Electronics<br>Co              | Samsung<br>Samsung Galaxy<br>Tab 4 Nook<br>Samtron |           |           |         |
|  | Syncmaster   | 17.4      | 17.4      | 0.0     |
| SCEPTRE In                             | SCEPTRE, Inc                                       | 205.0     | 205.0     | 0.0     |
| Seneca Data<br>Distributors            | Nexlink  | 0.0       | 0.0       | 0.0     |
| TCL Moka<br>International Limited      | ONN  | 0.0       | 0.0       | 0.0     |
| TCT Mobile (US) Inc                    | Alcatel<br>Alcatel One Touch<br>TCL                | 2.0       | 2.0       | 0.0     |
| Trans Cosmos                           | VAIO   |           |           |         |
| America, Inc                           |  | 0.0       | 0.0       | 0.0     |
| Venturer Electronics,<br>Inc           | Pro12 RCA  | 119.8     | 119.8     | 0.0     |
| ViewSonic<br>Corporation               | Cybervision<br>Optiquest Utobia<br>ViewSonic       | 234.0     | 234.0     | 0.0     |
| VTech Electronics<br>North America LLC | LeapFrog Vtech                                     | 8.0       | 8.0       | 0.0     |
| Wacom Technology<br>Inc                | Wacom  | 0.0       | 0.0       | 0.0     |
| Westgate Computers                     | Westgate<br>Computers                              | 4,218.0   | 3,927.0   | 291.0   |
| Wintec Industries Inc                  | FileMate   | 0.0       | 0.0       | 0.0     |

## Appendix 2- 2020 TV Manufacturers' Reported Amounts and 2021 Market Share

| Manufacturer             | Brands                                      | Sold (lbs)  | Collected<br>(lbs) | Recycled<br>(lbs) | Reused<br>(lbs) | Market<br>Share<br>(lbs)<br>Assigned<br>for 2021 |
|--------------------------|---|-------------|--------------------|-------------------|-----------------|--|
| Best Buy                 | Insignia,<br>Toshiba,<br>Sharp              | 79,269,735  | 1,306,856          | 1,306,856         | 0               | 1,182,486  |
| Curtis<br>International  | ProScan,<br>Sylvania,<br>RCA,<br>Scenium    | 1,021,160   | 16,996             | 16,996            | 0               | 15,372   |
| DPI Inc.                 | GPX,<br>iLive,<br>WeatherX,<br>Memorex      | 11,286****  | 2,664              | 2,664             | 0               | 1,123  |
| Element TV<br>Company    | Element                                     | 8,333,615   | 271,568            | 271,568           | 0               | 204,920  |
| EliteLux<br>Technologies | Sansui                                      | 598,373     | 8,000              | 8,000             | 0               | 3,100  |
| Funai Corp.              | Funai,<br>Magnavox,<br>Philips,<br>Sanyo    | 28,145,919  | 508,163            | 508,163           | 0               | 435,322  |
| Hisense USA              | Hisense                                     | 107,950,655 | 1,217,324          | 1,217,324         | 0               | 798,594  |
| Hitachi America<br>Ltd.  | Hitachi                                     | 1,787,313   | 62,005             | 62,005            | 0               | 32,181   |
| JVC Americas             | JVC   | 6,314,040   | 5,631              | 5,631             | 0               | 27,490   |
| LG Electronics           | LG, Zenith,<br>Goldstar,<br>LG<br>Signature | 216,905,153 | 1,958,000          | 1,958,000         | 0               | 1,931,002  |
| Peerless<br>Industries   | Peerless-<br>AV                             | 2,578****   | 0                  | 0                 | 0               | 301  |
| PLR IP<br>Holdings**     | Polaroid                                    | 0           | 35,468             | 35,468            | 0               | 11,001   |
| Samsung<br>Electronics   | Samsung                                     | 499,209,812 | 3,880,752          | 3,880,752         | 0               | 4,386,308  |
| Sceptre Inc.             | oCosmo,<br>Sceptre,<br>Komodo               | 2,450,620   | 39,141             | 39,141            | 0               | 27,310   |
| Seura Inc.***            | Seura                                       | 7,980****   | 0                  | 0                 | 0               | 1,836  |

| Manufacturer        | Brands         | Sold (lbs) | Collected<br>(lbs) | Recycled<br>(lbs) | Reused<br>(lbs) | <i>Market<br/>Share<br/>(lbs)<br/>Assigned<br/>for 2021</i> |
|---------------------|----------------|------------|--------------------|-------------------|-----------------|---|
| Sony Electronics    | Sony           | 69,942,987 | 532,106            | 532,106           | 0               | 499,890   |
| Sunbrite TV         | Sunbrite<br>TV | 1,517,381  | 39,178             | 39,178            | 0               | 13,728  |
| TTE Technology      | TCL            | *          | 1,327,787          | 1,327,787         | 0               | *   |
| VIZIO Inc.          | VIZIO          | *          | 1,130,819          | 1,130,819         | 0               | *   |
| Walmart<br>Inc.**** | Onn            | 11,763,965 | 0                  | 0                 | 0               | 0   |

\*Some manufacturers have marked their sales data as confidential and proprietary, in accordance with 30 TAC §328.189<sup>2</sup>.

**\*\***Did not report television equipment sales in Texas and has opted to remain in the program.

\*\*\*Failed to meet the Market Share Assignment for 2020 and has been removed from the program.

**\*\*\*\***Submitted initial recovery plan in 2021. A market value will not be assigned until the second year of registration, in accordance with <u> $30 \text{ TAC } \$328.173^3$ </u>.

\*\*\*\*\*In accordance with §328.171<sup>4</sup>, manufacturers may report weight sold in Texas or nationally. This manufacturer reported weight sold in Texas.

### 2020 TV Manufacturers Participating under the Texas Recycles **Computers Program**

| Manufacturer                              | Brands                                  |
|---|---|
| NEC Display Solutions of America,<br>Inc. | NEC,<br>NEC AccuSync,<br>NEC MultiSync, |
| Viewsonic Corporation                     | Viewsonic                               |

 <sup>&</sup>lt;sup>2</sup> Available at <u>30 TAC, §328.189</u>.
 <sup>3</sup> Available at <u>30 TAC, §328.173</u>.
 <sup>4</sup> Available at <u>30 TAC, §328.171</u>.