


# **Nutrient Criteria Progress and Updates**

Myriam Loving - Nutrient Coordinator, WQS, WQPD Email: Myriam.Loving@tceq.texas.gov

#### **Nutrient Criteria Development Plan**

- TCEQ Nutrient Criteria Development Plan (NCDP) was developed to comply with 1998 EPA National Nutrient Criteria Strategy.
- TCEQ submitted plans to EPA in 2001, 2006, 2014





#### **2014 Nutrient Criteria Development Plan**

• Purpose: Provide a framework for the continued development of numeric nutrient criteria for the State of Texas

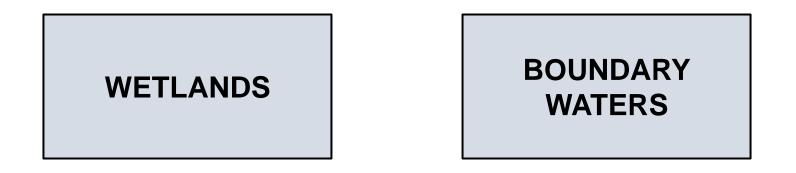
- 2014 Nutrient Criteria Development Plan
  - <u>Nutrient Criteria Development Plan (texas.gov)</u>





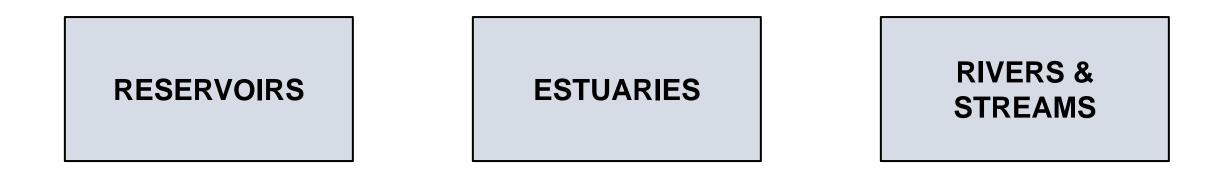
#### Strategy of the 2014 NCDP







#### Strategy of the 2014 NCDP cont.







## **Ongoing project: Estuaries**

- Multispecies Multi-nutrient Plankton Model (MUMPS) in development
- Multi phase contract which started in 2017
- May be used for the evaluation of complex stressor-response relationships in San Antonio, Copano/Aransas, Baffin and Matagorda Bays



#### MUMPS SABS Model Simulator A MODELING TOOL FOR THE PREDICTION OF ALGAL BIOMASS AND DISSOLVED OXYGEN IN TEXAS BAYS

Sierra Cagle<sup>a</sup>, Daniel Roelke<sup>a</sup>, Joydeb Bhattacharyya<sup>b</sup>,

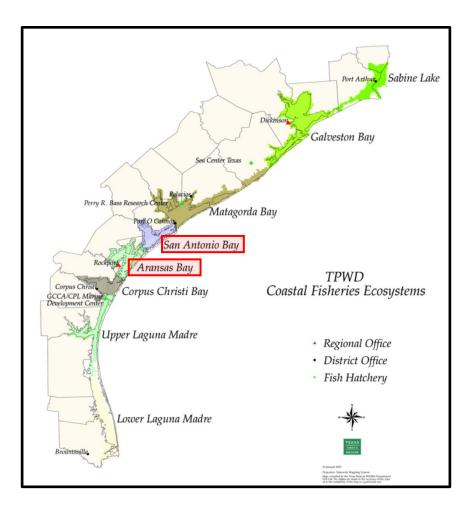
<sup>a</sup>Marine Biology, Texas A&M University, Galveston <sup>b</sup>Department of Mathematics, Karimpur Pannadevi College, Nadia, India





#### **Moving forward: Estuaries**

- MUMPS final phase
  - Expand into upper and lower parts of Texas coast





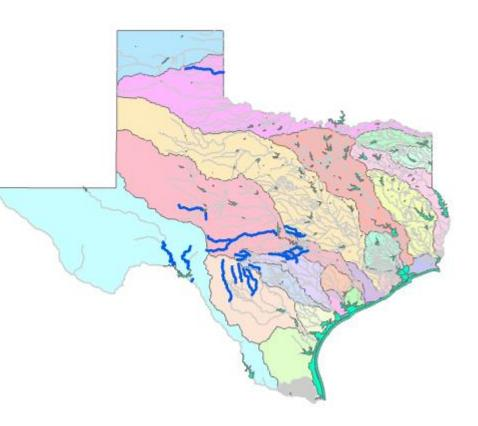
## **Moving forward: Reservoirs**

- Coordinating with EPA and Tetra Tech through the N-STEPS program
- Focus on 75 reservoirs proposed in the 2010 TSWQS
- Goal:
  - Develop nutrient criteria for Total Phosphorus (TP), Total Nitrogen (TN), and Chlorophyll a (Chl a) for the 36 reservoirs with disapproved Chl a criteria
  - Develop TN and TP criteria for the 39 reservoirs with approved Chl a criteria



#### **Moving forward: Rivers and Streams**

- 22 Nutrient sensitive streams
- Background concentration for TP < 0.01 mg/L</li>





#### Moving forward: Rivers and Streams cont.

- Limitation: TP data mostly reported at LOQ (0.02 mg/L)
- Question: Can we reliably measure down to 0.01 mg/L for TP?
- CRP laboratory study to address limitation

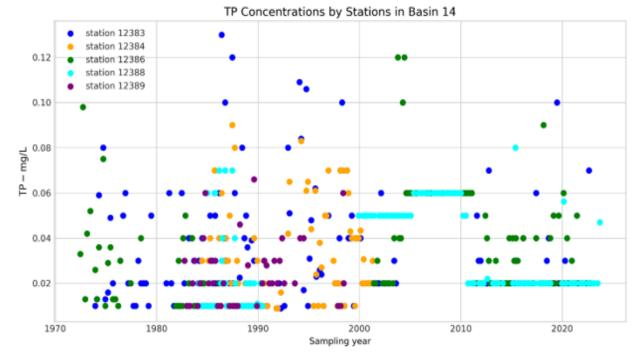


Figure 11: Total phosphorus concentrations for stations 12383, 12384, 12386, 12388 and 12389 located on the Llano River.



#### Moving forward: Rivers and Streams cont..

- Why does it matter?
  - studies show ecological impacts at TP concentration of 0.01 mg/L for these types of streams
  - first step for the WQS program towards establishment of protective thresholds and development of TP numeric criterion

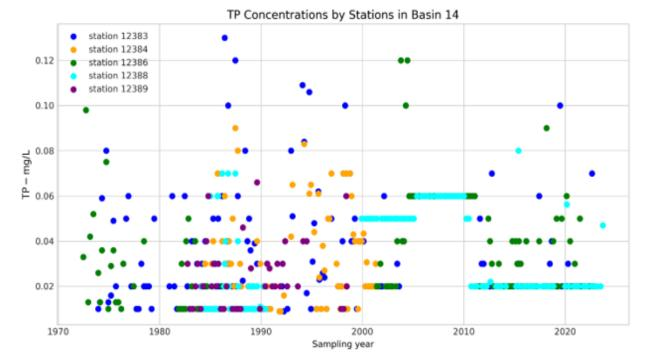


Figure 11: Total phosphorus concentrations for stations 12383, 12384, 12386, 12388 and 12389 located on the Llano River.




#### **Federal Updates: NNC**

 EPA 05/24 Application of Weightof-Evidence Methods for Transparent and Defensible Numeric Nutrient Criteria

#### Purpose:

• Describe the core principles and essential steps of the basic WoE framework and how the framework aligns with the phases of criteria development.





## **How to Participate**

Nutrient Criteria Advisory Workgroup

- Sign up for email notifications
- Email List:

Texas Commission on Environmental Quality (govdelivery.com)



Website: <u>https://www.tceq.texas.gov/waterquality/standards/stakeholder</u> <u>s/nutrient\_criteria\_group.html</u>





#### **Questions?**

#### Myriam Loving - Nutrient Coordinator, WQS, WQPD Email: Myriam.Loving@tceq.texas.gov



This image is AI generated

